



#### NATIONAL HEALTH SERVICE CORPS REACH

Claire Horton, Primary Care Office/Rural Health

## Talking Points



**NHSC Overview** 

Eligible
Disciplines



#### Data and Reach

- Number of Providers
- Disciplines
- Service settings



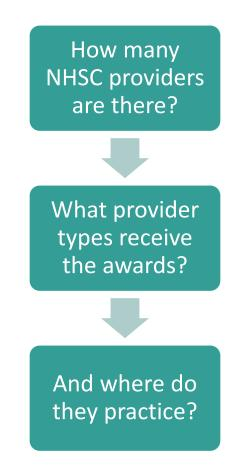


NHSC growth



All programs use one application, but you can only apply to one program.

#### National Health Service Corps Data



#### NHSC Providers by Category

|    | Dental                    | 117 |
|----|---------------------------|-----|
| Ċ  | Primary Care<br>(Medical) | 329 |
| ** | Behavioral Health         | 227 |
|    | Grand total:              | 673 |

#### NHSC Dental Providers by Discipline

| Dental Provider Type | Total Providers |
|----------------------|-----------------|
| Dentist              | 102             |
| Dental Hygienist     | 15              |
| Grand total:         | 117             |

#### NHSC PC Providers by Discipline

| Primary Care Provider Type | Total Providers |
|----------------------------|-----------------|
| Certified Nurse Midwife    | 10              |
| Nurse Practitioner         | 102             |
| Physician (MD and DO)      | 126             |
| Physician Assistant        | 91              |
| Grand total:               | 329             |

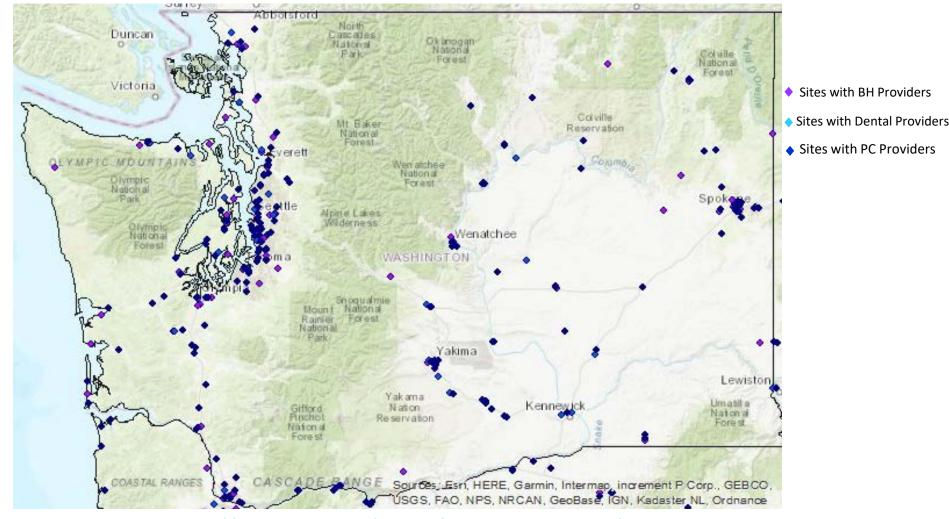
### NHSC BH Providers by Discipline

| Behavioral Health Provider Type | Total Providers |
|---------------------------------|-----------------|
| Licensed Clinical Social Worker | 36              |
| Licensed Personal Counselor     | 69              |
| Marriage and Family Therapist   | 17              |
| Nurse Practitioner (Psychiatry) | 31              |
| Physician (Psychiatry)          | 5               |
| Psychologist                    | 25              |
| SUD Professional                | 44              |
| Grand total:                    | 227             |

## NHSC Providers by Setting (All Providers)

| Facility Type                                  | Total<br>Providers |
|--|--------------------|
| Community Mental Health Center (CMHC)          | 57                 |
| Correctional Facility                          | 26                 |
| Critical Access Hospital                       | 4                  |
| Community Health Center (FQHC and look-alikes) | 445                |
| Private Practice                               | 12                 |
| Rural Health Clinic (RHC)                      | 46                 |
| Substance Use Disorder Facility                | 9                  |
| Tribal Health Facility                         | 57                 |
| Other Outpatient Facility                      | 17                 |

# NHSC Geographical Reach




Check out: <u>https://data.hrsa.gov/topics/health-workforce/nhsc</u> Publicly available NHSC data and explore the map function

#### NHSC Trends

- Funding has increased for the program
  - \$800 million dollars from American Rescue Plan
- Record number of awards expected in the next fiscal year

| Year | NHSC Providers in WA               |
|------|------------------------------------|
| 2018 | 463                                |
| 2019 | 546                                |
| 2020 | 608                                |
| 2021 | 656                                |
| 2022 | 673 <b>45% increase since 2018</b> |





### Questions?







To request this document in another format, call 1-800-525-0127. Deaf or hard of hearing customers, please call 711 (Washington Relay) or email civil.rights@doh.wa.gov.